





Government of India Ministry of Environment, Forest& Climate Change (EI Division)

# 2015-16

# Annual Progress Report



# Awarded as Best State ENVIS Centre for 2014-15

The Hon'ble Minister of State (Independent Charge) Shri. Prakash Javadekar handing the certificate to Sikkim State ENVIS Centre during the inaugural function of National Evaluation Workshop on 17<sup>th</sup> February 2016 at New Delhi.



## Hosted by

Forests, Environment & Wildlife Management Department Government of Sikkim Gangtok



# **ENVIS CENTER SIKKIM**

On Status of Environment & Related Issues

(STATE GOVERNMENT CENTER)





# Government of India Ministry of Environment, Forests& Climate Change (EI Division)



# **ANNUAL PROGRESS REPORT 2015-16**

(1<sup>st</sup>April 2015 – 31<sup>st</sup>March 2016)

**OF** 

# **ENVIS CENTER SIKKIM**

On Status of Environment & Related Issues

(STATE GOVERNMENT CENTER)



Hosted by
Forests, Environment & Wildlife Management Department
Government of Sikkim
Deorali, Gangtok – 737101

Website URL: www.sikenvis.nic.in Email ID: sik@envis.nic.in Tel (O): 03592 280381 Fax: 03592-281778, 280381



# ENVIS SIKKIM ANNUAL PROGRESS REPORT 2015-16

SN	INDEX	Page No				
1.	Name of Host Organization					
2.	Assigned Subject Area					
3.	Date/Moth/Year of establishment of ENVIS Centre					
4.	Name and designation of ENVIS Coordinator (2015-16)	1-3				
5.	Composition of an Advisory Committee					
6.	Current ENVIS Staff Structure					
7.	Mandate of the Host Organization and Mandate of the ENVIS centre					
8.	<ul> <li>Databases</li> <li>8.1 Catalogue of Non- numeric Databases compiled by the ENVIS Centre till date</li> <li>8.2 Catalogue of Numeric and Time- series Database compiled by the Centre till date</li> <li>8.3 New Databases developed during the Financial Year (2015-16)</li> <li>8.3.1 Non- numeric Databases</li> <li>8.3.2 Numeric and Time- series Databases</li> <li>8.4 Status of data entry in ISBEID: (For State/UT ENVIS Centres)- As in Annex - I</li> </ul>	4-6				
9.	Information/ Knowledge Products 9.1 ENVIS Newsletters published during 2015-16 9.2 Other Publications/ information products brought out during 2015-16 9.3 Information Products published/ released so far	7-10				
10.	<ul> <li>ENVIS Website</li> <li>10.1 URL</li> <li>10.2 Status of restructuring of Website</li> <li>10.3 Frequency of updating Website 2015-16</li> <li>10.4 Subject-specific database updation (numeric/ others)</li> <li>10.5 Publication uploaded/ updated on Website</li> </ul>	11				
11.	User Engagement and Interaction 2015-16 11.1 Total number of visits on Website 11.2 Number of unique visits on Website 11.3 Number of reports downloaded/ read by stakeholders 11.4 QueryAnswerStatistics	12-13				
12.	Implementation of Annual Plan of Activities during 2015-16	14-17				
13.	New Initiatives taken during 2015-16	17				
14.	Date of most recent physical verification by the Ministry	17				
15.	Status of existing hardware					
16.	Status of Utilization of grant in 2015-16 and reasons for shortfalls, if any	19				
17.	Issues/ hurdles faced in undertaking ENVIS activities					
18.	Proposed Annual Plan of Action for 2016-17	20				
18.	Annex I- Status of Data Entry in ISBEID	21-33				
19.	Annex II – Awareness, Training & Extension activities by ENVIS during 2015-16	34-44				

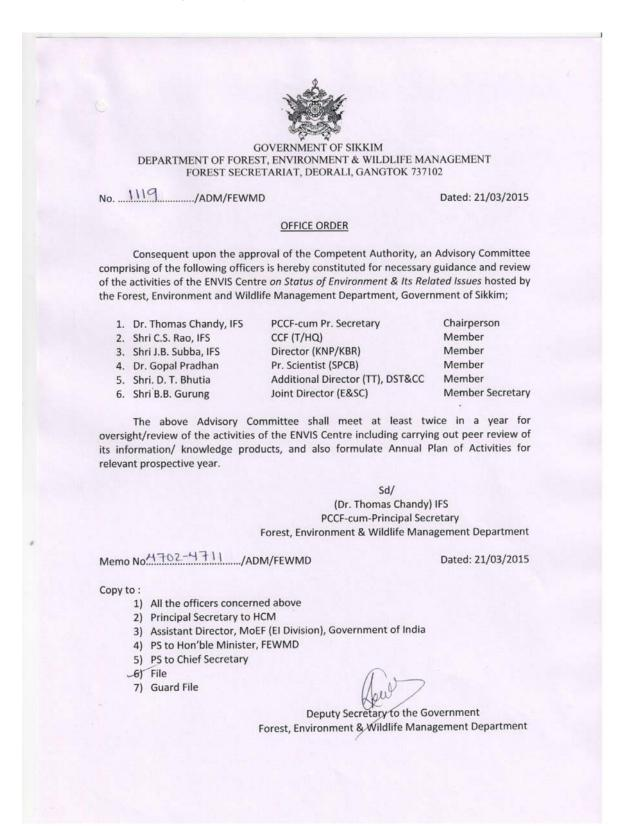
# Government of India Ministry of Environment & Forests (EI Division)

. . . . . . .

# **Annual Progress Report 2015-16 on Activities of Sikkim State ENVIS Centre**

1.	Name of Host Organization:	Forests, Environment and Wildlife M Department, Government of Sikkim,		
2.	Assigned Subject Area:	On Status of Environment & Its Rela	ted Issues	
3.	Date/Month/Year of establishment of ENVIS Centre:	MoU dated 23/03/2002 Established vide letter No: 13(1)/WE dated: 25/06/2002	3/2002 – ENVIS	
4.	Name and designation of ENVIS Coordinator (2015-16):	Shri. B. B. Gurung, Additional Director, (Planning/ Environment & Soil Conservation)		
5.	Has the Host Organization constituted an Advisory Committee for guiding the activities of the Centre?	Yes		
	Composition of the Advisory Committee:	1. Dr. Thomas Chandy, IFS Pr. Secretary –cum- PCCF	Chairperson	
	(Select YES or NO: if YES kindly fill the right column space; if NO kindly leave it blank)	2. Shri C.S. Rao, IFS CCF (T/HQ)	Member	
	○ YES <del>○ NO</del>	3. Shri J.B. Subba, IFS Director (KNP/KBR)	Member	
		4. Dr. Gopal Pradhan Pr. Scientist (SPCB)	Member	
		5. Shri. D. T. Bhutia Addl. Director (TT), DST&CC	Member	
		6. Shri B.B. Gurung Addl. Director (P/ E&SC)-cum- Programme Coordinator (ENVIS)	Member Secretary	

## Office Order Constituting Advisory Committee for ENVIS Centre Sikkim



6.	Current ENV	IS Staff Str	ucture:					
	Name	Position held	Qualification	Joining	Joining		2015-16	
			and Experience	Date in ENVIS Centre	Date in current position	Leaving Date (if	(1	ents drawn Rs.)
					-	applicable)	Monthly	Annual
	Mr. Rajen Pradhan	Sr. Programme Officer	B. Tech (Computer Sc.) with nine years experience in environment information technology	17/04/2006	20/03/2009	1	31,260/-	3,75,120/-
	Mr. Laxuman Darnal	Information Officer cum Programme Assistant	PG (Diploma) in Computer Sc. with nine years experience in ENVIS	18/08/2006	20/03/2009	1	26,090/-	3,13,080/-
	Ms. Renu Gurung	IT Assistant	BA Graduate with Diploma in computer applications	16/09/2011	1/04/2013	-	21,028/-	2,52,336/-
	Ms. Tulsha Gurung	Data Entry Operator  (Additional manpower attached to ENVIS by the host department)	Cl XII pass with Diploma in computer application	02/12/2013	02/12/2013	-	8,500/-	1,02,000/- Supported by the host department for 2015-16

7.	Mandate of the Host Organization	Mandate of the ENVIS Centre
	The primary mandate of the host	To collect, collate, store in retrieval system and
	department is protection &	disseminate data and information on "Status of
	conservation of Forests, Environment	Environment & Related Issues"
	& Wildlife in the State.	

## 8. Databases:

# 8.1. Catalogue of Non-numeric Databases compiled by the ENVIS Centre till date:

Name of	Description	Data type	Status of Updation/	Source(s) of data	Online
Database	(in brief)	(descriptive/ graphical/ geospatial/ etc.)	Periodicity/ Data Points Compiled	Source(s) of data	Availability (Whether uploaded on ENVIS Website)
			last data point)		Elvvis website)
Agriculture	Opportunities and Challenges, Agro- biodiversity of Sikkim Himalaya, Sikkim organic Mission, Soil Health Card Scheme	Descriptive	2015	Food Security and Agriculture Development Department, journals, Govt. publications	Yes
Pollution	Air, water, noise, solid waste	Descriptive	Monthly up to 2014	SPCB	Yes
Biodiversity	Comprehensive database on floral and faunal diversity of Sikkim	Descriptive, geospatial	Book published in 2012, updated up to 2015	Govt publication	Yes
Climate Change in Sikkim	Daily weather data of Gangtok, district wise rainfall, monthly met data , climate synthesis report, Comprehensive study report on in-depth research by several scholars	Descriptive, geospatial	Book published in 2012, data updated up to 2015	Govt publication	Yes
Demography	Analysis on Population study of Sikkim	Descriptive, graphical	2011 Census	Census of India	Yes
Disaster	History of Earthquakes, landslides, forest fires	Descriptive	2015	Disaster Management Department, Newspapers	Yes
Ecotourism	Policy, trek, permits and fees, ecological study, festivals	Descriptive	2015	Forest deptt	Yes
Energy	Electricity and energy consumption	Descriptive	Annual up to 2015	Power and Energy Deptt	Yes
Environment	EIA, EMP, SoE report, carrying capacity study report, ECs, etc.	Descriptive	2015	Forest deptt	Yes
Forest Resources	Forest types, SFRs, JFMCs, EDCs	Descriptive	2015	FSI, State Forest deptt	Yes
Land and Water Resources	Watershed, Wetlands, Wasteland, Rivers, landslide and soil treatment, water quality of river Ratey Chu – Source of Gangtok	Descriptive	2015	SAC, ISRO, Journals, Forest deptt	Yes
Wildlife	PAs, KNP, eco-sensitive and conservation zones, Management Plans, Nomination dossier of KNP for world heritage site, compensation guidelines	Descriptive	2015	Forest deptt	Yes
Soils and Minerals	Geology and Mineral Resources of Sikkim, Mineral reserves in	Descriptive	2015	Mines Minerals and Geology Deptt	Yes

Name of	Description	Data type	Status of Updation/	Source(s) of data	Online
Database	(in brief)	(descriptive/	Periodicity/ Data		Availability
		graphical/	Points Compiled		(Whether
		geospatial/etc.)	(including		uploaded on
			date/month/year of		ENVIS Website)
			last data point)		
	Sikkim, Soil resources				
Sericulture	Mulberry, muga and eri culture practices in Sikkim	Descriptive	2015	Forest deptt	Yes

# 8.2. Catalogue of Numeric and Time-series Databases compiled by the Centre till date:

Name of	Description	Time Period (Starting	Source(s) of data	Online
Database	(in brief)	year- Ending year) and Periodicity		Availability (Whether
		(annual/monthly/other)		uploaded on ENVIS Website)
Agriculture	Area, Production and	Annual	Food Security &	Yes
	Productivity of Rice, Wheat,	(2003-04 to	Agriculture Development	
	Maize, Finger Millet, Barley, Buckwheat, Pulses, Oilseeds	2014-15)	Deptt	
Air Quality of Gangtok	SPM, SOx, NOx	Annual (2014)	SPCB	Yes
River Water Quality	pH, BOD, T Coliform etc	Monthly (2011, 2012, 2013, 2014)	SPCB	No
Biodiversity	Statistics on species availability	Annual up to 2015	Forest deptt	Yes
Climate	Temperature, rainfall etc	Monthly, Annual 1996-2014	IMD	Yes
Demography	Demography statistics	2001, 2011	Census of India	Yes
Earthquakes	History of Earthquakes	1839 -2014	Disaster Management Deptt	Yes
Forest Fire Cases	Forest fire cases in Sikkim	2004 – 2015	Forest deptt	Yes
Electricity Consumption	Category wise consumption	Annual, 2008-09 to 2014-15	Power & energy deptt	Yes
Energy	Per capita consumption, Power	Annual	Power & energy deptt	Yes
Consumption	from National grid, hydel	2002-03 to		
Forest Statistics	power generation Forest cover statistics of Sikkim	2014-15 1987 to 2015	FSI	Yes
Wetlands of Sikkim	Altitude wise no of lakes and area	2003 and 2011	SAC, ISRO, Ahmedabad	Yes
Mineral Reserves in Sikkim	Status of mineral development in Sikkim	Annual, 2015	Mines, Mineral and Geology Deptt	Yes
Protected	Profile of Wildlife sanctuaries	2015	Forest deptt	Yes
Areas of Sikkim	and National Park			
Disaster	History of Earthquakes, landslides, forest fires	2015	Disaster Mgmt Deptt. Newspapers	Yes
Ecotourism	Policy, trek, permits and fees, ecological study	2015	Forest deptt	Yes
Energy	Electricity and energy consumption	Annual up to 2015	Power and Energy Deptt	Yes

# 8.3. New Databases developed during the Financial Year (2015-16)

## 8.3.1. Non-numeric Databases:

Name of Database	Description (in brief)	Data type (descriptive/ graphical/ geospatial/ etc.)	Status of Updation/ Periodicity/ Data Points Compiled (including date/month/year of last data point)		Availability (Whether uploaded on ENVIS Website)
Biodiversity	The Orchid Diversity in Sikkim; Effect of Change of Environment on the Distribution of Native Orchids in Sikkim Himalaya	Descriptive	2015	Govt publication	Yes
	Alien plants found in Sikkim	Descriptive	2015	Forest Deptt	Yes
	Trees, Bushes, Small Grasses, Magnolia, Oaks, Flowering trees, Rhododendrons, Plant genera, endemic plants, medicinal and aromatic plants, Bamboos, Ferns, Mushrooms, Lichens	Descriptive	2015	Govt publication	Yes
	Fishes, Lizards, Snakes, Birds, Butterflies, Bees, Carnivorous animals of KBR, Amphibians, Insects and Beetle diversity	Descriptive	2015	Govt publication	Yes
	Glaciers, Lakes, Alpine area, Tropical area, Sub-tropical area, Rivers and Streams, Mountains and Himalayan ranges	Descriptive	2015	Govt publication	Yes
	Cultivable and barren lands,	Descriptive	2015	Govt publication	Yes
Disaster	Study of Forest Fire in Sikkim Himalaya using RS/ GIS	Descriptive	2015	Forest Deptt	Yes
KNP	Nomination Dossier for Inscription of Khangchendzonga National Park as World Heritage Site, Management Plan	Descriptive, geospatial, graphical	2015	Forest Deptt	Yes
Wildlife	Guidelines for compensation, Eco-Sensitive Zones in Sikkim,	Descriptive, graphical	2015	Govt publication	Yes

#### 8.3.2. Numeric and Time-series Databases:

0.5.2.	6.5.2. Numeric and Time-series Databases.						
Name of Database	Description (in brief)	Time Period (Starting year- Ending year) and Periodicity (annual/ monthly/ other)	Source(s) of data	Online Availability (Whether uploaded on ENVIS Website)			
Agriculture	Area, Production and Productivity of Rice, Wheat, Maize, Finger Millet, Barley, Buckwheat, Pulses, Oilseeds	2014-15	Food Security & Agriculture Development Deptt	Yes			
River Water Quality	pH, BOD, T Coliform etc	Monthly	SPCB	No			
Climate data	Daily weather report and four days forecast of Gangtok town	Daily basis	IMD	Yes			
Rainfall	District wise rainfall data	2009-2013	IMD	Yes			
Pollution	Industrial Air Pollution	2014	SPCB	Yes			
Energy	Per capita electricity and energy consumption	2008-09 to 2014-15	Energy and Power Dept	Yes			

# 9. Information/ Knowledge Products:

# 9.1. ENVIS Newsletters published during the Financial Year (2015-16):

Cover snapshot	Quarter/ Volume/ Issue/ Theme	_	URL of the PDF file in
		printed and	ENVIS website
The second secon	Main Articles	circulated	
DANIDA 6	2015 Special Newsletter edition titled	1500 nos	http://sikenvis.nic.in
PANDA	PANDA Vol. 7	G . 11	/WriteReadData/Pub
A A	50	Supported by	lication/Panda%20V
<b>一个公司</b>	52 pages bi-lingual special edition highlights scientific research articles, write-ups,	host	olume%20No%207.
120	observations and notes on flora, fauna,	organization	<u>pdf</u>
Marisa gumbu	ecotourism, wildlife, climate change and other	D -1 1 l 4l	
W 20 A	important environment issues over the year	Released by the	
* * **	2014-15 of Sikkim State. The newsletter is a	Hon'ble Chief Minister of	
	compilation of articles received from	Sikkim on May	
	foresters, environmentalists, scientists,	15, 2015	
Secretaria de Santo Companyo de Companyo d	scholars, students and volunteers.	·	1.44 - 1/-11111
All Control	1 <sup>st</sup> Qtr (Apr-Jun) Vol. 8, Issue 1	500 nos	http://sikenvis.nic.in /WriteReadData/Pub
ENVIS	Theme - Environment Event Special		lication/ENVIS%20
	Theme - Environment Event Special		Newsletter%202015
entinenties, Centrols:	International conference: Conservation of		-
	Natural and culture values of		- 16%20Vol%208%2
192 (S)	Khangchendzonga National Park, Chief		0Issue%201%20(Ap
	Minister's Greem School Rolling Trophy and		r-Jun).pdf
15 80	Green Schools state Award 2015, Paryavaran		
	Mahotsav 2015,SEIAA and SEAC Reconstituted in Sikkim, Ban on Firecrackers		
	and Ban on Slash Burning		
GANGE PERSON (S.	2 <sup>nd</sup> Qtr (Jul-Sep) Vol. 8, Issue 2	500 nos	http://sikenvis.nic.in
202			/WriteReadData/Pub
ENVIS	Theme- Biodiversity and Wildlife Special		lication/ENVIS%20
BUACAN .			Newsletter%202015
SANK.	Conserving the Arboreal Species- Red Panda		Ξ
K. gra-	Conserving Breeding Program in Sikkim,		16%20Vol%208%2
The second secon	Inception Workshop for preparation of State of Environment (SoE) Report of Sikkim,		<u>0Issue%202%20(Jul</u>
2.8 4 4	Green Teacher's Training for 250 schools of		<u>-Sep).pdf</u>
and the second second	Sikkim, PCRA Painting and Essay Writing		
	Competition.		
	3 <sup>rd</sup> Qtr (Oct- Dec) Vol.8, Issue 3	500 nos	http://sikenvis.nic.in
Station ENVIS			/WriteReadData/Pub
Newdotte	Theme – Cleanliness and Hygiene Special		lication/ENVIS%20
Bengish The Connect Hill States of Facility and Facility States of Fac	Congtok The eleganost Hill Station of Ladi-		Newsletter%202015
TOTAL SECTION AND SECTION AND SECTION ASSESSMENT ASSESS			160/20V <sub>0</sub> 10/2000/2
Delta de Caración de la companion de la compan			
E TOUR OF THE PARTY OF THE PART	Customized Hands-on Bhuvan Training at		
18 04	Shillong for ENVIS, Science Express-		· Decj.pui
	Climate Action Special		
Service Control of the Control of th			Newsletter%202015  = 16%20Vol%208%2 0Issue%203%20(Oc t-Dec).pdf

# 9.2. Other publications/information products brought out during the Financial Year (2015-16):

Cover snapshot	Publication/ Product	Number of copies	URL of the PDF file
		printed and	in ENVIS website
	Theme(s)/ Subject Area(s)	circulated	
	Pamphlet – Stop Climate	500 nos	http://sikenvis.nic.in/
THE PERSON NAMED IN COLUMN TWO IS NOT THE PERSON NAMED IN COLUMN TWO IS NAMED IN C	Change, Play your Part		WriteReadData/User
Co for Green!			Files/file/PAMPHLE
	This pamphlet was designed,		T%20Climate%20C
one malitant and just the other to of the approximate its authorig that includes. Got the general and late point one regardent	printed and distributed to students		hange.pdf
As sharps	and local people to generate		
Carrier Carrie	awareness on low carbon lifestyles to mitigate rising concerns of		
d in furnishment of a finishment of a finishme	global climate change.		
Stop climate change.	8		
From the paper stell, schemes affects the control of the control o			
400 600			
The second secon	Booklet – Solid Waste	500 nos	http://sikenvis.nic.in/
SOILD WASTE MANAGEMENT AT SOURCE	Management at Source		WriteReadData/User
Prepared By			Files/file/Solid%20
ENVIS CENTRE OF S'ISLS OF ENVIRONMENT AND WILLIAM AND DEPARTMENT FOREST, ENVIRONMENT AND WILLIAM MAND DEPARTMENT	This 8 paged booklet was		Waste%20Managem ent%20Handouts%2
COVENNEN OF SIRON	designed, printed and distributed to students and local people to		0web.pdf
Water Co.	generate awareness on solid waste		<u>owco.par</u>
House-hold Waste Management	management practices at source.		
	A	1000	1
PEOPLES PROGRAMME ANN 15-10, 2014	Activity Book on	1000 nos	http://sikenvis.nic.in/
Sikkim PARYAVARAN	'Paryavaran Mahotsav		WriteReadData/Publ ication/Sikkim%20P
MAHOTSAV 2014	2014'	<b>.</b>	aryavaran%20Mahot
A line in report	Gilli 11 and	Printing costs	sav%202014%20-
The state of	Sikkim celebrated the 2 <sup>nd</sup> successive Paryavaran Mahotsav	supported by host organization	%20web.pdf
Des See	2014. This 72 paged book	organization	
Cold of America Market	highlights activities carried out	Released by the	
	throughout the State though mass	Hon'ble Governor	
***	public participation. The activities	and the Hon'ble	
FORESTS, ENVIRONMENT & NILDAL OF MANAGEMENT DEPORTMENT.  OVERMANENT OF SAMM	such as plantation drives,	Chief Minister of	
2000 500 3000 40000	cleanliness drives, signature campaigns, Greenathon events and	Sikkim on June 25,	
	various other activities are	2015	
	highlighted in this publication.		
milie	<b>Environmental Initiatives</b>	500 nos	http://sikenvis.nic.in/
Gavernment of Sikkins	of Shri Pawan Chamling,		WriteReadData/Publ
ENVIRONMENTAL INITIATIVES OF SHRI PAWAN CHAMLING HON'BLE CHIEF MINISTER OF SIKKIM	Chief Minister of Sikkim	Released by the	ication/Env%20Initi
HOW BLE CHIEF MAINISTER OF SIKRIM A GLANCE (1995 TO 2015)	(1995 to 2015)	Hon'ble Forest	atives%20of%20Shri
		Minister of Sikkim	%20Pawan%20Cha
	This booklet compilation lists all	on June 4, 2015	mling%20English% 202015.pdf
	of the environment initiatives, eco-	during Press	<u>202013.pul</u>
	policies and achievements of the Sikkim Government in	Conference at the	
	chronological order from 1995 to	eve of World Environment Day	
<u>©</u>	2015	2015	
Forest, Environment & Wildlife Management Department		2013	
	l		1

# $\textbf{9.3} \quad \textbf{Information Products published/ released so far:} \\$

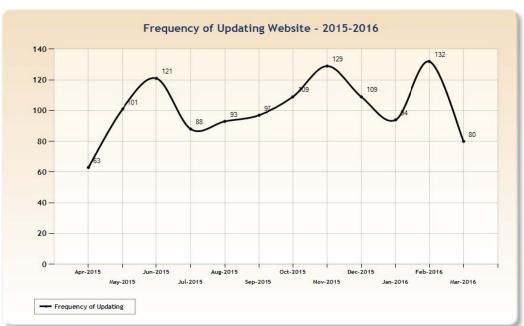
Publication / Product	Theme(s)/ Subject Area(s)	Year of Publication	URL of the PDF file in ENVIS website
State of Environment Report	On Status of Environment and its Related Issues	2007	http://sikenvis.nic.in/WriteReadData /Publication/State%20of%20Environment %20Report%202007%20-%20Sikkim.pdf
Environment Consciousness in Sikkim	Study report to assess the environment consciousness of citizens of Sikkim	2013	http://sikenvis.nic.in/WriteReadData/Public ation/EC% 20Report CDF IFMR.pdf
Sacred Grooves of Sikkim	Sacred Grooves	2011	http://sikenvis.nic.in/WriteReadData/Publication/ Sacred%20Grooves%20of%20Sikkim%20 2011%20Edition% 20FEWMD.pdf
Environmental Initiatives of Sikkim	Environmental Initiatives of the Hon'ble Chief Minister Shri Pawan Chamling	2012	http://sikenvis.nic.in/WriteReadData/Publication/ CM_Env_initiative%202012.pdf
Biodiversity of Sikkim	Exploring and Conserving a Global Hotspot	2011	http://sikenvis.nic.in/PublicationDetails.asp x?SubLinkId =144&LinkId=2662&Year=2014
Climate Change in Sikkim	Patterns, Impacts and Initiatives	2012	http://sikenvis.nic.in/PublicationDetails.asp x?SubLinkId= 136&LinkId=2662&Year=2014
Biodiversity Conservation	A concept note	2013	http://sikenvis.nic.in/WriteReadData/Public ation/NEAC- Biodiversity%20Conservation.pdf
Paryavaran Mahotsav 2014	Environment actions	2014	http://sikenvis.nic.in/WriteReadData/Public ation/Sikkim% 20Paryavaran%20Mahotsav%202014%20- %20web.pdf
Forest for Sustainable Livelihood	A concept note	2012	http://sikenvis.nic.in/WriteReadData/Public ation/Forest%20 for%20Sustainable%20Livelihood%20%20 NEAC% 202012.pdf
Impact of Landslide and Erosion Control Treatment	Impact of Landslide and Erosion Control Treatment for West and South Districts of Sikkim State	2009 and 2010	http://sikenvis.nic.in/PublicationDetails.asp x?SubLinkId= 141&LinkId=2662&Year=2014
Biodiversity - All Creatures Great and Small	Biodiversity - All Creatures Great and Small	2012	http://sikenvis.nic.in/WriteReadData/Publication/ DOWNLOAD%20Biodiversity%20- %20All%20Creatures%20Great%20and%2 0Small.pdf
An Ecological Study of Pastoralism	An Ecological Study of Pastoralism in the Khangchendzonga National Park	2007	http://sikenvis.nic.in/WriteReadData/Publication/Download%20Report%20%20An%20Ecological%20Study%20of%20Pastoralism%20in%20the%20KNP.pdf
Study of Ecological,	Study of Ecological, Socio-Economic and	2012	http://sikenvis.nic.in/WriteReadData/Publication/Download%

Publication / Product	Theme(s)/ Subject Area(s)	Year of Publication	URL of the PDF file in ENVIS website
Socio-Economic and Livelihood Dimensions of Grazing exclusion in Protected Forests of West Sikkim	Livelihood Dimensions of Grazing exclusion in Protected Forests of West Sikkim	1 ubilcation	20Study%20Report%20on%20Grazing%2 0Ban%20in%20 West%20Sikkim.pdf
National Green Corps – Sikkim	School Eco-Club Success Stories from Sikkim	2012	http://sikenvis.nic.in/WriteReadData/Public ation/NGC-SIkkim-Report%202012- web.pdf
Forest Centenary Pamphlet	Centenary celebrations of Sikkim forest service	2009	http://sikenvis.nic.in/WriteReadData/Public ation/ Forest Centenary2009.pdf
Sidkeong Tulku Bird Park	Pamphlet on Sidkeong Tulku Bird Park	2012	http://sikenvis.nic.in/WriteReadData/Public ation/Sidkeong %20Tulku%20Bird%20Park.pdf
PANDA Newsletters Vol. 2 to 7	Annual Newsletter – Special edition	2009 to 2015	http://sikenvis.nic.in/WriteReadData/Publication/Panda %20Volume%20No%207.pdf
Scientific Journals Published Online (25 +)	Environment, wildlife, biodiversity, forestry	Since 2007	http://sikenvis.nic.in/PublicationComm on.aspx?LinkId= 2663
Carrying Capacity Study of Teesta Basin	Online publication in ENVIS SIKKIM Website	2006	http://sikenvis.nic.in/Database/Teesta Basi n_2964.aspx
Nomination dossier of Khangchendzon ga National Park	Nomination dossier of Khangchendzonga National Park for inscription in the World Heritage site (Online publication)	2014	http://www.knpsikkim.in/publications-2/
Management Plan of Khangchendzon ga National Park	Management Plan of Khangchendzonga National Park (2008- 2018) (Online publication)	2014	http://sikenvis.nic.in/WriteReadData/Public ation/KNP-Management%20Plan%20- %20WEB.pdf
Eco-Club Handbook	Guidelines for Eco-Club and Green Schools State Awards	2014	http://sikenvis.nic.in/WriteReadData /Publication/NGC%20ECO%20 CLUB%20HANDBOOK.pdf
Handbook on Nature based Festivals of Sikkim	Ecotourism	2015	http://sikenvis.nic.in/WriteReadData/Public ation/Hand%20Book%20of%20Nature%20 Based%20Festival%20of%20Sikkim%200 5-06-15%20web.pdf

- **10. ENVIS Website** (ENVIS Centres whose Website has been restructured may provide the Performance Report/Graphs generated therein wherever possible):
  - 10.1. URL: www.sikenvis.nic.in
  - 10.2. Status of restructuring of Website: Restructured and made live on 26/11/2012

## 10.3. Frequency of updating Website 2015-16

The monthly average frequency of updation for 2015-16 is **101** updates **per month**. Total **1216 updates** have been made during 2015-16.



Months	Publications	Subject Area	Glossary	Bibliography	Major Activity	Kids Centre	Upcoming Events	Latest News	Photo Gallery	Frequency of Updating
Apr-2015	0	11	0	34	0	3	13	2	0	63
May-2015	5	14	0	57	0	0	12	13	0	101
Jun-2015	5	16	0	0	4	0	7	21	65	121
Jul-2015	4	15	0	42	0	1	7	4	15	88
Aug-2015	0	14	0	19	0	0	8	24	28	93
Sep-2015	1	15	0	62	6	3	5	4	0	97
Oct-2015	2	16	0	78	0	2	3	8	0	109
Nov-2015	0	11	0	93	0	2	12	9	0	129
Dec-2015	2	12	0	78	0	1	8	6	0	109
Jan-2016	2	16	0	49	0	1	4	6	13	94
Feb-2016	4	36	0	25	11	2	8	33	13	132
Mar-2016	1	19	0	42	1	3	9	5	0	80
Total	26	195	0	579	22	18	96	135	134	1216

- **10.4.** Subject-specific database updation (numeric/ others): 195 updates have been made during 2015-16 alone in the subject-specific database.
- **10.5. Publication uploaded/ updated on Website:** 26 updates (*including journals, pamphlets, newsletters and book publication*) have been made during 2015-16.

# **11. User Engagement and Interaction** (ENVIS Centres whose Website has been restructured may provide the Performance Report/Graphs generated therein wherever possible):

	User engagement and interaction	FY 2013-14	FY 2014-15	FY 2015-16
i.	Total number of visits	1,14,583	1,78,575	2,52,829
ii.	Number of unique visits	9,720	17,527	36,434
iii.	Reports Downloaded/Read	847	730	994
iv.	Total Number of Queries received*	1175	1200	449
v.	Number of Queries responded*	1175	1200	449
vi.	Grade received	85 'A'	80 'A'	

<sup>\*</sup> Online queries received/responded through CMS based web portal (www.sikenvis.nic.in)

## 11.1Number of Visits/ Unique Visitors (2015-16):



Statistical report generated by the system shows good number the visitors from the rest of the world. The monthly average website visits/ hits have increased during 2015-16 to more than 20,000 hits with about 3,300 unique visitors per month. It is observed that around 29,000 unique Indian visitors and about 7000 unique foreign visitors have accessed our website during 2015-16.

D--- 11 -£ 22

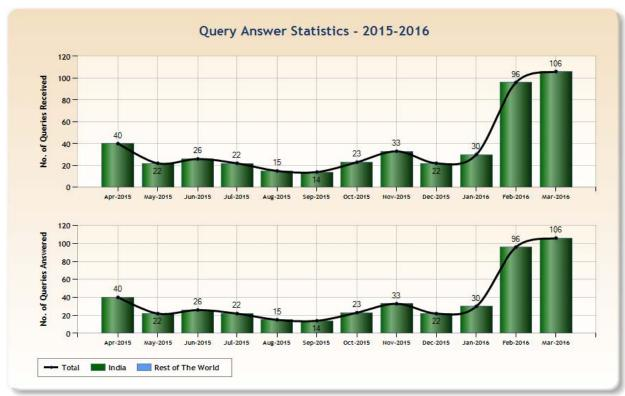
## 11.2 Number of reports downloaded/ read by stakeholders:

Total 994 downloads have been observed during 2015-16 in which about 49% of the downloadable items have been accessed from the Publications module and about 50% of the items have been downloaded from the subject area module. However, this figure is only restricted to sections of the website which require user login. The total download figures is expected to be much higher since the report content of the website in other modules such as Kids Centre, Latest News and so on are provided with direct URL of PDF files due to user demand.

	La	test Nev	ws	Ma	jor Activ	ity	Ki	ids Cent	re	Pι	ıblicatio	ns	Su	bject Ar	ea	Read	Report I/Downloade	ed
Year	India	Rest of the world		India	Rest of the world	Total		Rest of the world	Total		Rest of the world	Total		Rest of the world	Total	India	Rest of the world	Total
01 Apr 2015 - 31 Mar 2016	8	0	8	0	0	0	3	0	3	489	0	490	489	0	489	993	0	994

## 11.3 Query-Answer Statistics 2015-16:

Mode of Query Receipt	Number of	Number of Queries	Reasons for shortfalls, if any,	
	Queries Received	Responded	and action taken to rectify	
Online (CMS based website)	449	449	-	
Email (official NIC server)	253	253	-	
Postal (incl. hand post)	217	217	-	
Physical	206	206	-	
Total	1125	1125	-	



# 12. Implementation of Annual Plan of Activities of the Financial Year (2015-16):

	Activity/ Target	Achievements	Shortfalls, if any, and reasons therefore
Cent	tre's proposed activities 201	5-16	
	Database development on State's biodiversity resources (both flora and fauna)	Database development completed and submitted to the State Government for approval	
2.	Spatial database development on natural resource atlas of Sikkim	Topographical and Forest Resource Atlas of Sikkim prepared	
3.	ISBEID data collection and updation for 2015-16 onwards on all 17 modules.	More than 500 nos of updates during 2015-16 have been made.	
4.	Publication State of Environment Report (SoER) 2015:	Inception workshop amongst stakeholders and 30 line departments conducted, Data Collection of SoE parameters completed, 1st draft report prepared and submitted for stakeholders consultation.	This will be the second SoER for Sikkim. First publication by ENVIS was made in 2007-08. The report will be released during the world Environment Day June 5, 2016.
5.	Publication of Quarterly Newsletters on regular basis	Three quarterly issues of Sikkim ENVIS newsletter have been published and e-copies have been distributed widely.	
6.	Publication of special edition PANDA newsletter	Special edition annual newsletter 'PANDA' was published and released on 15 <sup>th</sup> May 2015 by the Chief Minister of Sikkim	
7.	Publication of Knowledge based products on "Forest Wildlife in Sikkim" and "Environment Management in Sikkim"	The Data collection is complete and analysis by experts appointed by the State Government is on progress.	
8.	Integration of Bhuvan based thematic/ spatial data and information in the existing CMS based website.	Customized hands-on training by ISRO attended at Shillong. Spatial data (point, polygons, shape files) prepared on wetlands, earthquakes, water quality etc prepared and send to Bhuvan team through ENVIS Secretariat.	Hosting awaited from Bhuvan team, NRSC, ISRO, Hyderabad
9.	Serve as the nodal in- charge for online updation of data and information on Status of Environment and its related issues pertaining to Sikkim.	Updation and upkeep of online content in ENVIS website is a regular and ongoing activity.	

A -42-24-1 T4	A -1.5	Cl46-11 26
Activity/ Target	Achievements	Shortfalls, if any, and reasons therefore
10. Coordinate NEAC and	766 School eco-clubs strengthenized by	reasons therefore
NGC programmes in	provision of environment kits and resource	
Sikkim as a Nodal	materials. Green Teacher's training to 250	
Resource Agency	eco-club schools conducted.	
11. Support the host	Participated in SECAS at New Jalpaiguri	
department in environment	railway station for 2 days. Printed and	
awareness programmes in	distributed climate change awareness flyers,	
the State with resource	DVDs, pamphlets etc.	
materials like pamphlets,		
brochures, handbooks,		
posters, banners, fyers, signages etc.		
	Processing Division, MoEF &CC	
	sed Environmental Information	
Collection and Compilation		
Development and regular	195 number of updates done in the subject	-
updation of databases	area module of the website during 2015-16.	
(descriptive, numeric,	The information content of the subject area	
pictorial, geospatial, etc.) on	is quoted with authentic source.	
the assigned subject area and		
regular uploading of the same in the <i>Subject Area</i> section of		
the ENVIS Website, after due		
verification/ authentication,		
with suitable referencing of		
data sources.		
2. Compilation of <i>Abstracts</i> ,	579 bibliography, about 50 journals and	-
Bibliography, News articles,	abstracts uploaded in the website.	
Events, etc. on the subject		
area and uploading the same		
in the relevant section of		
ENVIS Website.  3. Identification of data gaps and	Data gaps on authenticity of RET species.	
formulation with	Action initiated for support from the	-
implementation of action plan	experts.	
to fill them.		
	and User Engagement through it	
4. Maintaining the ENVIS	Centre's website has been kept up to date	-
Website up-to-date and user-	with frequency of updates averaging to 101	
engaging, and as an inventory	updates per month.	
of authentic and reliable		
information in the subject		
5. Query-Response/ Referral	About 1200 online, postal, email and in	_
service to stakeholders.	person queries have been handled by the	
	centre during 2015-16.	
6. Developing and upgrading a	Kids corner has been made interactive by	-
Kids' Corner.	uploading quiz section, video gallery and	
	monthly environmental activity highlights	
	and so on	
7. Maintaining a disaggregated	Website is designed to automatically	-
record of visitors, including	record visitor's log and is reflected in the	

Activity/ Target	Achievements	Shortfalls, if any, and reasons therefore						
unique visitors, to the Website.	performance chart	reasons therefore						
Maintenance of ISBEID and Preparation of State of Environment (SoE) Reports								
8. Development of time series ISBEID databases on 17 parameters (except the ones that are irrelevant to the State Centre) and complement the numeric/statistical databases with analytical reports and descriptive databases on the website of the Centre.	Time series data are regularly fed in the ISBEID system. More than 500 number of updates were made during 2015-16 alone. Till date more than 6000 updates have been made in the ISBEID module since inception							
9. Completing updating ISBEID, notably by resolving the problem of lack of conformity between format of data available with State departments and ISBEID proforma.	Exhaustive exercise undergone by the centre to extract data compatible to ISBEID format from the reports collected from the secondary sources. All the modules relevant to Sikkim have data now.							
10. Devising a mechanism for sourcing for ISBEID data on a continuous basis from State Departments concerned and relevant survey and research institutes countrywide.	Line departments have been sensitized about the ISBEID application and the host department has issued letters for coordination.							
11. Referencing and indexing of sources data in ISBEID.	Sources of data in ISBEID highlighted.	-						
12. Publishing State of Environment (SoE) Reports for the concerned State/UT with a periodicity of two over a five-year period.	Preparation of SoE report for Sikkim has been initiated through the extended support from the Ministry. Work is expected to complete by the end of 2015-16.	-						
13. Publishing State of Environment (SoE) Reports for metro cities and hotspots.	-	-						
Publications and Value-Addition  14. Publishing 4 Newsletters and uploading the same in the relevant section of ENVIS Website.	Quarterly newsletter published and circulated country wide.							
15. Processing/ analyzing data collected and bringing out value-added information Products	Data collected and analysis report is to be incorporated in the upcoming SoE report.							
16. Collecting books, reports and journals on the subject area; Uploading e- versions of books, reports, etc. on the ENVIS Website.	About 200 e-version of the publications relating to status of environment collected from various government sources and published online. ENVIS Sikkim is proudly the official online hosting for all							

Activity/ Target	Achievements	Shortfalls, if any, and reasons therefore
Uploading Abstracts of books, reports, journals and articles of those whose eversions are not available.	government publications in Sikkim.	reasons energiate
Reaching-out/Networking Activi	ties	
17. Liaison and coordination with other relevant ENVIS Centres, both State Centres and Thematic Centres, for providing data/ information links in the relevant part of the ENVIS Website (to avoid duplication and conflicts in uploaded information).	Duplicity of information in the website is carefully being handled. Centre is referring to data and information available with other centres and hyperlinks have been placed accordingly.  This centre coordinated with CPREEC ENVIS for compilation of Sacred Grooves of India.	
18. Build linkages with other information sources in the country and abroad.  Providing hyperlinks to the information sources in the relevant part of the ENVIS Website.	Hyperlinks to other information sources have been placed in relevant web contents.	
19. Maintaining a list of Experts in the subject area and uploading the same, along with updated C.V., in the relevant section of ENVIS Website.	List of experts updated in the website	CVs of experts being obtained from the experts.
20. Coordination with the Ministry for timely dissemination of relevant and adequate information to stakeholders.	Centre is in frequent communication with the ENVIS Secretariat and other divisions i,e EE in the ministry for upkeep of information and dissemination.	
21. Formulate strategic plans to generate sources of funds from corporate sector and/ or through subscriptions of Newsletters/ other publications	Our Centre has successfully engaged with WIPRO's Earthian School Programme and has facilitated training and awareness programme to 50 schools of the State, amongst which one school was adjudged Best Earthian School of the country and was awarded T N Khosoo Earthian Trophy and Rs. 1.0 lakh cash.  More avenues are being reviewed by the higher authority of the host department	
B. SPECIAL ACTIVITIES  22. Focus on database	Contro is already in cyre with 41 line	
development (numeric and descriptive), with due authentication in consultation with Line Departments/research institutes, etc.	Centre is already in sync with 41 line departments for collection of data and information.	
23. Network and undertake outreach activities with Universities/ Research bodies/ researchers in the State, similar to those of Odisha	Centre is working in several research based activities with expert institutions such as Development Alternatives New Delhi, IFRM-CDF Chennai, CSE New Delhi, CEE Guwahati and Ahmedabad	

	Activity/ Target	Achievements	Shortfalls, if any, and reasons therefore
	ENVIS, so that the ENVIS collections/ repositories can be enriched, including with their contact details/ CVs, etc.	and other ENVIS Network of the country.	
24.	Circulate Newsletters and knowledge products to as many stakeholders as possible in the State, especially policy makers/ planners.	Around 1500 copies of quarterly newsletters and other publications have been circulated to ENVIS partners, Sikkim schools, line departments, stakeholders, etc.	
	Link its Website to other Government Websites; develop the vernacular Website; and undertake other awareness enhancing activities within the State.	Linkages developed with line department websites and other government websites as mandatory activity of the centre.	
	Maintain a Register for keeping track of queries received and transferred/ answered.	A separate log register is kept at the centre to record visitors, queries and feedback.	
	Build institutional repositories of various types of media related to environmental issues.	Centre has a library that houses more than 2500 reports and publications including DVD and media collection on environment issues. Our centre has collected about 20 international award winning documentary films from CMS VATAVARAN, New Delhi.	
	Bring out a Brochure on environmental issues to spread awareness about World Environment Day, focusing on forestry/ mining/ Climate Change/ disasters/ etc.	Centre has published several pamphlets, brochures on events and places for quick information for the users. Visitors to the centre are always gifted with such items by the centre.	

13.	New initiatives taken during the Financial Year (2015-16):	<ul> <li>✓ Completed the comprehensive compilation of Species List of Sikkim and submitted to the Government for approval.</li> <li>✓ Started up with the preparation of SoE Report 2015, the second for the State. First SoER was published by ENVIS during 2007.</li> <li>✓ Centre has provided information to other ENVIS partners and other institutions to develop National level reports on Sacred Grooves, Medicinal Plants, and formulating ecotourism policies and so on.</li> <li>✓ Organized the first ever Environment &amp; Wildlife Film Festival and Forum in Sikkim in collaboration with CMS VATAVARAN.</li> <li>✓ Sustainability environment initiative through sponsorship from WIPRO initiated and program reached to 50 schools of the state.</li> <li>✓ Extended the programme outreach and set up ENVIS exhibit at New Jalpaiguri railway platform during SECAS visit on December 30-31, 2015</li> </ul>	
14.	Date of most recent physical verification by the Ministry:	Date: 12/11/2013 by Ms. Vandana Aggarwal, Economic Adviser, MoEF, GoI  Date: 27/03/2014 by Mr. Kumar Rajnish and Mr. Ravi Goswami, ENVIS Secretariat, MoEF	

## 15. Status of existing hardware:

	Hardware item	Specification	Sanction Order with	Date of
			Date	procurement
Procured from	Desktop Computer – 1	HP AIO Intel Core i7, 3.40	Sanction No:	17/02/2014
ENVIS Grant	No	GHz, 1 TB HDD, 8 GB DDR3	11/68/2004 – EI	
2013-14		RAM, DVR Writer, 22"	Dated:27/12/2013	
		display		
	Multifunction printer-	HP AIO (printer, copier,	-do-	-do-
	cum-scanner-cum-	scanner) Color Laser Jet Pro		
	copier - 1 No.	MFP M176n		
	UPS – 1 No	600 VA UPS for desktop	-do-	-do-
		computer		

Hardware Procured from ENVIS grant during 2002-03	Hardware provided by the host department, Forests, Environment & Wildlife Management Department, Government of Sikkim
<ol> <li>Desktop Computer – 2 Nos(P-IV, 1 GB RAM, 80 GB HDD)</li> <li>Printer - 1 No (Laserjet black printer)</li> <li>Scanner – 1 (600 dpi flat bed)</li> </ol>	<ol> <li>Desktop Computer – 1 Nos</li> <li>Printer – 1 Nos</li> <li>Scanner (Flat bed) – 1 Nos</li> <li>All in one printer/ copier/ scanner – 1 No</li> </ol>
	<ul><li>5. 3 KVA inverter with battery</li><li>6. Telephone (landline 03592-280381)</li></ul>

# 16. Status of utilization of grant during the financial year 2015-16 as on 15-Mar-2016 and reasons for shortfalls, if any:

	<b>Head of Expenditure</b>	Sanctioned	<b>Actual Expenditure</b>	Reasons for Shortfall/ Excess
		amount (Rs.)	( <b>Rs.</b> )	(if any)
Recurring	Manpower	9,40,536	9,40,536	-
(Annual)	Databases, etc.	3,79,500	3,79,500	-
	Travel & Training	34,500	34,500	-
	Total	13,54,536	13,54,536	
Non-	Preparation of State	30,97,500	11,11,223	In Progress
Recurring	of Environment			
(SoER)	Report 2015-			
	Sikkim			

# 17. Issues/ hurdles faced in undertaking ENVIS activities:

17.1.	Many users have been complaining about user login failures in our system. The password recovered after login failure is complicated and difficult to remember. The password reset facility is not available for the users. Request sent to NIC several times but action on this remains pending till date.
17.2.	Data collection for ISBEID platform is challenging and painstaking due to non-availability of readymade data. At most instances, data is retrieved through rigorous and in-depth study of reports
	from secondary sources which is time taking and hinders timely activity.
17.2	The temporary nature of ENVIS incumbent is highly risky in nature. Job insecurity hinders the
	effective implementation of the centre. Annual increments or incentives can boost the morale of the
	hardworking personnel engaged in the centre.

#### 18. Proposed Annual Plan of Activities for the next financial year 2016-17

The annual plan of activities of our centre in summative is enumerated below;

- 1. ISBEID: Addressing the data gap on modules (Biodiversity, Air Pollution, Waste); data collection and updation for 2015-16 onwards on all 17 modules.
- 2. Publication State of Environment Report (SoER) 2016: *This comprehensive report will serve as a driving tool for policy and decision making of many stakeholders and planners.*
- 3. Searchable database application development on list of floral and faunal species of Sikkim.
- 4. Enriching the Subject-wise database with climate change related information on glacial study, and vegetation carbon pool assessment study.
- 5. Updation of Subject-wise databases modules of the website (www.sikenvis.nic.in).
- 6. Application development for facilitating online research permits in Sikkim. This application will reduce the paper work and facilitate the research scholars as well as to track their application status.
- 7. Publication of Quarterly Newsletters on regular basis.
- 8. Publication of special edition PANDA newsletter.
- 9. Publication of Knowledge based products on Forest Wildlife in Sikkim and Environment Management in Sikkim.
- 10. Integration of Bhuvan/ Bharat Maps/ Google Maps based thematic/ spatial data and information in the existing CMS based website.
- 11. Serve as the nodal in-charge for online updation of data and information on Status of Environment and its related issues pertaining to Sikkim.
- 12. Coordinate National Green Corps (NGC) programmes in Sikkim as a Nodal Resource Agency and collaborate with resource agencies like WIPRO Bangalore, CEE Guwahati and CSE new Delhi in spreading environment and education at the school level.
- 13. Support the host department in environment awareness programmes in the State with resource materials like pamphlets, brochures, handbooks, posters, banners, fyers, signages etc.
- 14. To play the role of Lead ENVIS Centre of Eastern and North-Eastern Region for facilitating quarterly brainstorming sessions and Regional evaluation workshop during 2016-17 and to provide one point access to ENVIS Secretariat on regional issues and developments.

<u>Annex</u>
Status of data entry in ISBEID: (For State/UT ENVIS Centres): As on 31-Mar-2016

			Peri	od for whic	ch data up	dated
Module	Sub-Module	Fields	State-level		Distri	ct-level
			Annual	Monthly	Annual	Monthly
		Name				
		No. of Districts (with name)			✓	
		No. of Mandals/ Tahsils/ Taluks (with name)	✓			
		No. of Blocks (with name)	✓			
		No. of Municipalities (with name)	✓			
		No. of Panchayats	✓			
		No. of Cities with million plus population (with name)	✓			
	1.6	No. of Tribal Settlements				
	1. General	Elevation above mean sea level (Maximum)	✓		✓	
		Elevation above mean sea level (Minimum)	✓		✓	
		Total geographical area	✓		✓	
		GDP of the state (Sector wise)				
		- Primary	2000, 2005- 2012			
		- Secondary	2000,200 5- 2012			
I.		- Tertiary	2000,200 5- 2012			
Adminis- trative	2. Socio	No. of BPL household in millions	2006		2006	
uauve	Economics	% of Household below poverty line	2006		2006	
		Average mean monthly temperature (Max.)		1990- 2000, 2004- 2013		1990- 2000, 2006, 2008- 2014
	3. Climate	Average mean monthly temperature (Min.)		1990- 2000, 2004- 2013		1990- 2000, 2006, 2008- 2014
		Total annual Rainfall		1990- 2000, 2004- 2013		1990- 2000, 2006, 2008- 2014
		Relative Humidity				2006 (E)
		Population (for last 4 decades - 1961 - 71 - 81- 91- 2001)				
	4. Demography	Total Population	1961- 2011		1991- 2011	
		Males Population	1961- 2011		1991- 2011	

		Fields	Peri	od for whic	ch data upo	dated
Module	Sub-Module		State-level		District-level	
			Annual	Monthly	Annual	Monthly
		Females Population	1961-		1991-	
		Tentales Fopulation	2011 1961-		2011 1991-	
		Density	2011		2011	
			1961 -		1981-	
		Area in	2011		2011	
		No. of females/thousand males (sex ratio)	1961- 2011		1991- 2011	
		% of Literacy	1961-		1981-	
		% of population attending school	2011		2011	
			2001			
		Crude Birth Rate (Nos. per 1000 population)	2011			
		Crude Death Rate (Nos. per 1000 population)	2001, 2011			
			2001,		2001,	
		Permanent	2005,		2005,	
			2011		2011 2001,	
		Semi- Permanent	2005,		2001,	
	1. Housing		2011		2011	
			2001,		2001,	
		Temporary	2005,		2005,	
		Average Household Size (Persons per HH)	2011 2005		2011 2005	
			1990-		1990-	
II.	2. Medical and Health Service	No. of Government Hospitals	2015		2015	
Infra-		No. of Registered private hospitals/ nursing	1995-		1995-	
structure		homes	2015		2015	
		No. of Railway Stations				
		Length of Railway Lines				
		Length of National Highways	1998- 2015			
	2. The man and	I amouth of Chate III abancon	1990-		1990-	
	3. Transport	Length of State Highways	2015		2015	
		Length of other roads	1998- 2001			
		No. of Domestic Airports				
		No. of international Airports				
		Coal power generation				
		Installed Capacity				
		Gas Power generation				
		Installed Capacity				
		Oil based power generation				
шь	1. Non-	Installed Capacity				
III.Energy	Renewable					
		Atomic power generation				
		Installed Capacity				
		Power from National Grid	2003- 2013			
		Installed Capacity	2003-			
L		1	1	l .	l	

Hydel power generation   1992, 1992, 2001   2012   2013   2014   2014   2015				Period for which data updated				
Hydel power generation   1992, 1992, 2001-2012	Module	Sub-Module	Sub-Module Fields	State	e-level	Distri	ct-level	
Hydel power generation   1992, 1995, 2000-2012				Annual	Monthly	Annual	Monthly	
Hydel power generation   1995.   2000-   2012   1995.   1995.   1995.   2000-   2012   1995.   1995.   2000-   2012   1995.   2000-   2012   1995.   2000-   2012   1995.   2000-   2012   1995.   2000-   2012   1995.   2000-   2012   1995.   2000-   2012   1995.   2000-   2012   1996.   2013   2014   2015				2013				
Hydel power generation   1995.   2000-   2012   1995.   1995.   1995.   2000-   2012   1995.   1995.   2000-   2012   1995.   2000-   2012   1995.   2000-   2012   1995.   2000-   2012   1995.   2000-   2012   1995.   2000-   2012   1995.   2000-   2012   1995.   2000-   2012   1996.   2013   2014   2015				1992				
2. Renewable   1992.   1995.   2000-   2012     2000-   2012     2000-   2012     2000-   2012     2000-   2012     2000-   2012     2000-   2012     2000-   2012     2000-   2012     2000-   2013     2000-   2013   2000-   2013   2014     2014			Hydel mayyan con anation					
Part			Hydel power generation					
Installed Capacity								
2. Renewable  2. Renewable    2. Renewable   Windmill power generation   Installed Capacity   Solar photovoltaic power generation   Installed Capacity   Biogas power generation   Installed Capacity   Other biomass power generation   Installed Capacity   Other Solid Consumption   Others   1990- 2014   Others   2014   Others   2014   Others   2015   Others   2012   Others   2012   Others   2012   Other Petroleum Products   Other Petroleum Products   Other Petroleum Products   Other   Other Petroleum Products   Other Petroleum Produ			I I I I C					
Variable			Installed Capacity	2000-				
2. Renewable   Installed Capacity				2012				
Installed Capacity		2 Dam1-1						
Installed Capacity   Biogas power generation   Installed Capacity   Other biomass power generation   Installed Capacity		2. Kenewabie						
Biogas power generation   Installed Capacity   Other biomass power generation   Installed Capacity   Other Service   Other Petroleum Products   Other Petroleum Products   Other Petroleum Products   Other Service   Othe			Solar photovoltaic power generation					
Installed Capacity			Installed Capacity					
Other biomass power generation   Installed Capacity   2008-   2014   2014   2014   2013   2014   2014   2014   2014   2014   2014   2014   2014   2014   2014   2014   2014   2015   2016   2			Biogas power generation					
Installed Capacity			Installed Capacity					
Industrial and Commercial			Other biomass power generation					
Industrial and Commercial			Installed Capacity					
Agriculture								
Agriculture			midustriai and Commerciai					
Consumption   Domestic   2008- 2014		3 Flectricity	Agriculture					
A. Energy   Consumption   Colar   Co			Demostic					
A. Energy   Consumption   Coal   Co		1	Domestic					
A. Energy Consumption   Color			Others					
A. Energy Consumption			LDC					
Coal   Natural Gas   Other   Total agricultural area   Area under non-agriculture use   2001-2013   Permanent pasture / grazing land   1996-2014   2013   Net irrigated land   1996-2013   Net irrigated land   1996-2013   Net irrigated land   1996-2013   New Sown area   1999-2002-2013   Plantation crops   Fallow   Fallow   1991, 1996, 2005-2012   1996, 2005-2012   Total agriculture use   2001-2013   Total agriculture use			LPG	2013				
Consumption   Coal   Natural Gas   Other		4. Energy	Other Petroleum Products					
Total agricultural area   2001-   2013     Barren and uncultivable land   1996-   2014   2013     Permanent pasture / grazing land   1996-   2014   2013     Net irrigated land   1996-   2014   2013     Net irrigated land   1996-   2013     New Sown area   1996-   2002-   2013     Plantation crops   Pallow   1991,   1996,   1996,   2005-   2012     Pallow   2005-   2012   Pallow   2005-			Coal					
Total agricultural area			Natural Gas					
Area under non-agriculture use   2001-   2013			Other					
Area under non-agriculture use   2013			Total agricultural area					
Barren and uncultivable land   1996-   2012			Area under non-agriculture use					
IV. Agriculture Area Classification  IV. Agribulture Africulture  IV. Agribulture Africulture  Fallow  Agribulture Africulture  IV. Agribulture Africulture  IV. Agribulture Area Classification  Fallow  Fallow  Agribulture Area Classification  Fallow  Agribulture Area Classification  Fallow  Fallow  Agribulture Area Classification  Fallow  Fallow  Agribulture Area Classification  Fallow  Agribulture Area Classification  Fallow  Fallow  Classification  Fallow  Agribulture Area Classification  Fallow  Fallow  Fallow  Fallow  Agribulture Area Classification  Fallow  Fallo			The under non agriculture use					
Permanent pasture / grazing land   1996- 2014   2013     Net irrigated land   1996- 2013     Net irrigated land   1996- 2013     New Sown area   1996- 2013     New Sown area   1999- 2002- 2013     Plantation crops   1991, 1996, 2005- 2012     Fallow   2005- 2012			Barren and uncultivable land					
IV. Agriculture Area Classification Plantation crops  Plantation crops  Fallow  Net irrigated land  1996- 2013  Net irrigated land  1991, 1999, 2002- 2013  Plantation crops  1991, 1996, 2005- 2012			Darmanent pasture / grazing land	1996-				
IV. Agriculture       1. Agriculture         Area Classification       New Sown area         Plantation crops       1991, 1996, 2002-2013         Fallow       1991, 1996, 2005-2012			remaient pasture / grazing land			2013		
1. Agriculture   Agriculture   Agriculture   Area   Classification   New Sown area   1991, 1996, 2002-2013     Plantation crops   1991, 1996, 2005-2012     Fallow   2005-2012   Plantation crops   1991, 1996, 2005-2012     Contact   Classification   Plantation crops   1991, 1996, 2005-2012     Contact   Classification contact   1991, 1996, 2005-2012     Contact   Classification contact		ri- Area	Net irrigated land					
Culture         Classification         New Sown area         1999, 2002-2013           Plantation crops         1991, 1996, 2005-2012								
Plantation crops  Fallow  1991, 1996, 2005- 2012			N. G					
Plantation crops  Fallow  2013  Plantation crops  1991, 1996, 2005- 2012	Culture		New Sown area					
Fallow 1991, 1996, 2005-2012								
Fallow 1996, 2005-2012			Plantation crops					
Pallow 2005- 2012								
2012			Fallow					
Area under organic farming thereof			Area under organic farming thereof					

			Peri	od for which	ich data updated		
Module S	<b>Sub-Module</b>	Fields		e-level		ct-level	
			Annual	Monthly	Annual	Monthly	
			2000-			•	
		Total production of crops	2002,		2004-		
			2004- 2014		2014		
			2000-				
	2 4 1 1	Yield of Kharif Crops %	2002,		2004-		
	2. Agriculture Production	Tield of Kharif Crops %	2004-		2014		
1	Tioduction		2014 2000-				
			2002,		2004-		
		Yield of Rabi Crops %	2004-		2014		
			2014				
L		Yield of other crops %					
		Name					
		Production					
		Rice	1990-		1991-		
		Rice	2014		2014		
			1990- 1997,		1991- 1998,		
		Sowing Area	2000-		2000-		
			2014		2014		
		Production	1990-		1991-		
		Troduction	2014		2014		
		Wheat	1992-		1992, 1998-		
		Wileat	2014		2014		
			1992,		1992,		
		Sowing Area	2000-		2000-		
			2014		2014		
		Production	1992-		1992, 1998-		
3	3. Crop	Troduction	2014		2014		
	Production		1992-		1992,		
(	(plantation	Pulses	2014		1998-		
	crops) (in		1992,		2014 1992,		
	million tons	Sowing Area	2000-		2001-		
r	per annum)		2014		2014		
			1992-		1992,		
		Production	2014		1998- 2014		
		Total food grains			2014		
		Sowing Area					
		Production					
		Cotton					
		Sowing Area					
		Production					
		Jute &mesta					
		Sowing Area					
		Production					
		Sugarcane					
		Sowing Area					

			Peri	od for whic	ch data updated		
Module	Sub-Module	Fields	State-level		District-level		
			Annual	Monthly	Annual	Monthly	
		Production					
		Tobacco					
		Sowing Area					
		Production					
			1992-		1992-		
		Oil Seeds	2014		2014		
		Sowing Area	1992-		1992-		
		_	2014 1992-		2014 1992-		
		Production	2014		2014		
		Cereals	1993-		2004-		
		Corcuis	2014		2014		
		Sowing	2000- 2014		2004- 2014		
		Dura direction	1993-		2004-		
		Production	2014		2014		
		Others	1996-		1998-		
			2011 1996,		2011 1996,		
		Carrier A	1998,		1998,		
		Sowing Area	2005-		2005-		
			2011		2011		
			1996, 1998,		1996, 1998,		
		Production	2005-		2005-		
			2011		2011		
		Nitrogen					
	4. Fertilizer	Phosphate					
	Consumption	Potash					
		Others					
		Insecticides					
		Fungicides					
	5 Dagticida	Weedicides					
	5. Pesticide Consumption	Rodenticide					
	Consumption						
		Fumigants					
		Others					
		Total No. of Large Scale Industries	2012				
		Total No. of Medium Scale Industries	2001, 2004,				
		Total No. of Medium Scale midustries	2004,				
	1. Category of	Total No. of Small scale Industries	2001-				
V.	Industry		2012				
		Total No. of Red Category Industries					
Industries		Total No. of Orange Category Industries					
		Total No. of Green Category Industries					
		Iron					
	2. Mining &	Copper	1998- 2002				
	Quarrying	Lead	1998- 2002				

			Period for which data updated				
Module	Sub-Module	Fields		e-level	Distri	ct-level	
			Annual	Monthly	Annual	Monthly	
		Zinc	1998- 2002				
		Nickel	2002				
		Manganese					
		Bauxite					
		Coal					
		Other (Chromite)					
		Name of the Mineral Resources					
		Name and location of Heritage sites			✓		
VI.		Name and location of Religious places/centres			✓		
Tourism &	1. Tourism & Heritage	Name and location Archaeological monuments/sites			✓		
Heritage		Name and location of Scenic Areas			✓		
		Name and location of Tourist Resorts					
		Total Geographical Area	1990-		1990-		
		Total Geograpmen Freu	2015 1996 -		2015		
			1997,				
		Forest	2005-				
			2013				
		Non-Agriculture use	1996- 1997,				
			2001-				
			2013				
		Barren and uncultivable land	1996 -				
			2012 1996-		1996-		
		Permanent pastures and other grazing land	2014		2013		
		Miscellaneous tree crops and groves	1996-				
		Misceriancous tree crops and groves	2011 1996-				
			1996-				
VII.	1. Land Use	Cultivable wasteland	2001-				
Natural Resources	Classification		2011				
Resources			1996-				
		Fallow land other than current fallow	1997, 2001-				
			2001-				
			1996-				
		Current fallow Net area sown	1997,				
		Current ranow Net area sown	2005-				
			2011				
		Gross cropped area	2001				
		Area sown more than once	2001- 2011				
		Net irrigated area					
		Gross irrigated area					
			2001-				
		Others	2002,				
		Onors	2005-				
			2011				

			Period for which data updated				
Module	Sub-Module	Fields				ict-level	
			Annual	Monthly	Annual	Monthly	
		Degraded land area	2005- 2012		2006- 2012		
		Degraded Irrigated land					
		Area affected by shifting cultivation	2000- 2009,		2000- 2009,		
	2. Land	Deforestation rate	2015		2015		
	Degradation						
		Total salt affected land	2000		2000		
		Salinization rate	2000- 2009, 2012		2000- 2009, 2012		
		Area effected by desertification					
		Gullied & or Ravenous Land %	1990- 2015		1990- 2015		
		Upland with or without Scrub %	2000- 2011		2000- 2011		
		Water Logged & marshy Land %	1990- 2015		1990- 2015		
		land affected by Salinity/Alkalinity Coastal/ Inland %	1990- 2015		1990- 2015		
		Underutilized Degraded Notified Forest Land %	2000- 2011		2000- 2011		
		Shifting Cultivation Area %	1990- 2015		1990- 2015		
	3. Waste Land	Degraded Land under Plantation Crops %	1990- 2015		1990- 2015		
		Degraded Pastures/Grazing Land %	1990- 2015		1990- 2015		
		Mining Industrial Wastelands %	1990- 2015		1990- 2015		
		Sands - Deserted Coastal %					
		Steep Slopping Area %	2001- 2004		2001-		
		Barren Rocky/Stony Waste/Sheet Rocky Area %	2004 2001- 2011		2004 2000- 2011		
		Snow Covered and/or Glacial Area %	2000- 2011		2000- 2011		
		Names of wetlands of national importance	2000- 2015		2000- 2015		
	4. Types of Wetlands	Names of wetlands of international importance (Ramsar site etc.)					
		Coastal /Estuaries					
		Fresh water Lakes	2005- 2015		2005- 2015		
		Tanks/Ponds/Reservoirs/Dams	1997- 2015		1997- 2015		
		Marshes (Tidal/Non-Tidal)					
		Swamps					
		Mangroves					

			Peri	od for whic	ch data updated		
Module	Sub-Module	Fields	State	e-level	District-level		
			Annual	Monthly	Annual	Monthly	
		Flood Plains					
		Total Area of Wetland	1997- 2015		1997- 2015		
		Others					
		Black Soil					
		Red Soil					
		Desert Soil					
		Grey and Brown Soil					
		Saline & Alkaline Soil					
	5. Soil Types	Laterite Soil					
		Alluvial Soil					
		Mountain Soil	1990- 2015		1990- 2015		
		Mix Red & Black Soil					
		Peaty Soil					
		Dense Forest	1990- 2013		1998- 2012		
		Open Forests	1990- 2013		1988- 2013		
	1. Distribution of Forest Cover	Mangroves					
		Trees outside forests	2010-				
			2012				
		Numbers					
		Area in	1995-				
		Non Forest	2013		2013		
		Reserved Forest	1990- 2013		2002- 2013		
	2. Recorded Forest	Protected Forest	1990- 2013		2002- 2013		
VIII.		Unclassed Forest	1990- 2001		2002- 2001		
Forest		Bauxite					
Resource		Chromite					
	3. Mining in	Copper					
	Forests	Iron					
		Manganese					
		Others					
	4. Actual	Dense Forest (Crown density Cover Area above 40%) (in ha)	1990- 2013		1998- 2013		
	Forest Cover by Density	Open Forest (Crown density 10- 40% (in ha)	1990- 2013		1998- 2013		
	Class	Mangrove (in ha)					
	5. Forest Produce	Timber poles	2002, 2005- 2007, 2010- 2011				

			Peri	od for whic	ch data up	dated
Module	Sub-Module	Fields		-level		ct-level
			Annual	Monthly	Annual	Monthly
		Fuel wood	1997- 2001, 2010- 2011			
		Pulp & match Wood				
		Sal seeds				
		Kandu/Bedi leaves				
		Gums & Resins				
		Cane/Rattan & Bamboo				
		Grass /Fodder				
		Drugs/Tannins				
		Spices	1990, 1995, 1988- 1999			
		Lac	1999			
		Others	2002- 2007			
	6. Joint Forest Management	Name of District			2002- 2013	
	Committee	No. of JFMC	1998- 2013		2002- 2013	
		Name of River	1990- 2014			
		Total Length	1990- 2014			
		Catchment Area				
		Seasonality (Perennial/Seasonal)	1990- 2015			
IX.		Canals (Length)				
Water	1. Source of	Reservoirs				
Resource	Water	Tanks, Lakes & Ponds				
		Brackish Water				
		Government Owned Canals				
		Private Canals				
		Tanks				
		Wells				
		Tube Wells				
		Total Replenishable Ground Water Resource	2008- 2010			
		Provision for industrial/ domestic/ other uses	2008- 2011			
X.		Available Ground Water Resource				
Ground Water	1. Status of Ground Water	Net Draft				
Resource	Ground Water	Balance Ground Water				
		Level of Ground Water Development (%)				
		Utilization Ground Water Resource for irrigation in Net terms	2008- 2011			

	Sub-Module		Period for which data updated			
Module		Fields	State-level District-level			ct-level
			Annual	Monthly	Annual	Monthly
		Over Exploited	2008- 2011		2008- 2011	
		Critical Area	2008- 2011		2008- 2011	
		Gross Draft Estimated on Pro-rata basis	NA		NA	
	_	Pre-Monsoon average depth to water level				
	2. Categorization	Post Monsoon average depth to water level				
	of Water Level	No. of Over Exploited Area	2010- 2014		2010- 2014	
	Level	total Ground Water Resource				
		Quantity of ground water for irrigation				
	2.11 6	Available ground water for irrigation				
	3. Use of Ground Water	Utilizable ground water for irrigation	2008- 2011		2008- 2011	
		Net ground water draft	2008- 2011		2008- 2011	
	1. Ecological Areas	Name of Biogeographical Zones	✓			
		Name of National Parks	2006- 2015			
		Name of Wildlife Sanctuaries	1990- 2015			
		Name of Bird Sanctuaries	2005- 2015			
	2.Ecology Type	Name of Tiger Reserves				
		Name of Elephant Reserves				
		Name of Biosphere Reserves	1998- 2015			
		Name of Protected Mangroves area (Private & Public)				
XI.	3. Botanical Gardens	Name of Botanical Garden				
Ecology		Area of Botanical Garden	1998- 2015			
		Location	1998- 2015			
		Uniqueness				
	4. Zoological Parks	Name of Zoological Park	1998- 2015			
		Area of Zoological Park	1998- 2015			
		Location	2013			
		Uniqueness				
	5. Physiographic al Features	Mountain Name	1994- 2015			
		Height (Meter)	1994- 2015			

	Sub-Module	Fields	Peri	Period for which data updated			
Module				State-level		ct-level	
			Annual	Monthly	Annual	Monthly	
	1. Hygiene	No. of Town covered	2010- 2013				
	& &	No. of Town not covered					
	Sanitation	Total No. of treatment plants	2010- 2013				
		Type of Disease	2005-		2005-		
VII	2. Air Borne		2014 2005-		2014 2005-		
XII. Sanitation	Disease	Name of Disease	2014		2014		
Samtation		No. of Deaths	2005- 2014		2005- 2014		
		Type of Disease	2005- 2014		2005- 2014		
	3. Water Borne	Name of Disease	2005-		2005-		
	Disease		2014 2005-		2014 2005-		
		No. of Deaths	2003-		2003-		
		River Name					
			2001,	2010-	2001,	2010-	
		Location	2006, 2008,	2013	2006, 2008,	2013	
		Location	2010-		2008,		
	1.		2014		2014		
			2001,	2010-	2001,	2010-	
			2006,	2013	2006,	2013	
		BOD	2008, 2010-		2008, 2010-		
			2010-		2010-		
		COD					
			2001,	2010-	2001,	2010-	
			2006,	2013	2006,	2013	
		Ph	2008,		2008,		
			2010-		2010-		
XIII.			2014 2001,	2010-	2014 2001,	2010-	
Water			2006,	2013	2006,	2013	
Pollution		Total Coliform	2008,		2008,		
			2010-		2010-		
			2011 2001,	2010-	2011 2001,	2010-	
			2001, 2006,	2010-	2001,	2010-	
		Conductivity	2008,	2013	2008,	2013	
			2010-		2010-		
			2011		2011		
		Lake Name	2001		2001		
		Location	2001		2001		
		BOD	2001		2001		
		COD	2001		2001		
		Ph	2001		2001		
		Total Coliform					
		Conductivity					
XIV.	1. Industrial	$SO_2$				2010-	
Air		2				2013	

	Sub-Module	Fields	Period for which data updated			
Module			State-level District-leve		,	
			Annual	Monthly	Annual	Monthly
Pollution		NOx				2010-
		Suspended Destinulate Metter (SDM)				2013
		Suspended Particulate Matter (SPM) Respirable Suspended Particulate Matter				
		(RSPM)				2013
						2001,
		$SO_2$				2003- 2004
						2001,
		NOx				2003-
	2. Residential					2004 2001,
		Suspended Particulate Matter (SPM)				2003-
						2004
		Respirable Suspended Particulate Matter (RSPM)				
		(KSI WI)	1995,		1995,	
			1998-		1998-	
		No. of Vehicles	2001, 2003,		2001, 2003,	2009- 2012
			2003,		2003,	2012
	3. Vehicular		2009		2009	
	Pollution		1995, 1998-		1995, 1998-	
			2001,		2001,	2009-
		Type of Vehicles	2003,		2003,	2012
			2007, 2009		2007, 2009	
			1990,		2009	
	1. Flora	Total Species (RET)	2007,			
XV.		Total Species (RET)	2013- 2014			
Bio-		Redbook species No.	2014			
diversity		Total Species (RET)				
	2. Fauna	Redbook species No.				
		Hazardous waste (HW) in t/a				
	1. Type of Waste	E-waste thereof in t/a				
		E waste thereof in the	2006,			
			2008-			
		Biomedical waste (BMW)	2009, 2011-		2006	
			2011-			
			2005,		2005,	
XVI.		Municipal Solid Waste (MSW)	2011, 2012		2011	
Waste		Plastic Waste	2012			
		Waste Water				<del> </del>
		Treatment/Disposal (for all 5)				
	2 (1	Type of Industries				
	2. Clean Technology					
	3. Effluent	Name of technology used  Name of District				
	Treatment					1
	Plant/CEPT	No. of Plants				

## **Annual Progress Report 2015-16 on Activities of Sikkim State ENVIS Centre**

	Sub-Module	Fields	Period for which data updated			
Module			State-level		District-level	
			Annual	Monthly	Annual	Monthly
	1. Disaster	Type of Disaster	1990-		1990-	
			2014		2014	
		Year	1990-		1990-	
XVII.			2014		2014	
Disaster		Affected districts in nos.	1990-		1990-	
Disaster			2014		2014	
		Population affected (in millions)				
		Damage in crore INR				

.....

#### Annex - II

# **Other Activities**

# Training, Extension and Awareness Activities by ENVIS during 2015-16

# 1. International Conference on Conservation of Natural and Cultural Values of Khangchendzonga National Park



**ENVIS** Centre headed technical committee in organizing this international conference at Gangtok on 15-16 May 2015. ENVIS Sikkim provided full technical support in launching the web portals of Sikkim Ecotourism Directorate and State Biodiversity Board; creation of digital compendium of power point presentation of various delegates; media and IT support to the host organisation.

#### 2. Chief Minister's Green School Rolling Trophy and State Green Schools Award 2015



ENVIS Centre actively played a role of the resource agency in scrutinizing and screening the reports from about 180 schools for the State's most prestigious award scheme, the Chief Minister's Green School Rolling Trophy and State Green Schools Award 2015. ENVIS Centre has been playing the role of nodal agencyl in implementing this award scheme in the State since its inception in 2011.

The 2015 awards were presented to eight schools during the State level celebration of World Environment Day on 5<sup>th</sup> June 2015 at Sir Tashi Namgyal Government Sr. Secondary School, Gangtok, East Sikkim.

	2015 State Awardees				
SN.	SCHOOLS NAME	AWARDS			
1.	Sonamati Memorial, Government Sr. Sec. School, Khamdong, East Sikkim	CM Rolling Trophy/ Certificate/ Cash prize – Rs. 5.00 lakhs			
2.	Government Senior Secondary School, Hee- Yangthang, West Sikkim	Trophy/ Certificate/ Cash prize- Rs. 1.00 lakhs			
3.	Government Secondary School, Singhik, North Sikkim	Trophy/ Certificate/ Cash prize- Rs. 1.00 lakhs			
4.	Government Secondary School, South Regu, East Sikkim	Trophy/ Certificate/ Cash prize- Rs. 1.00 lakhs			
5.	Government Sr. Sec. School, Yangyang, South Sikkim	Trophy/ Certificate/ Cash prize- Rs. 1.00 lakhs			
6.	Government Junior High School, Rabitar, South Sikkim	Trophy/ Certificate/ Cash prize- Rs. 50,000/-			
7.	Government Primary School, Titribotey, East Sikkim	Trophy/ Certificate/ Cash prize- Rs. 50,000/-			
0	CEV : / C E I D E E ECILLE (D E)	T			

#### 3. Paryavaran Mahotsav 2015 Celebration



ENVIS Centre played active role in coordinating the 3<sup>rd</sup> successive Paryavaran Mahotsav in Sikkim from June 15 to June 30, 2015. This fortnightly event which included the 10<sup>th</sup> Phase State Green Mission and 7<sup>th</sup> Phase Ten Minutes to Earth programme was carried out throughout the State through active participation of local populace from all walks of life.

The Centre's role was to spread

mass awareness and publicity through online and print media. The centre designed and printed programme banners, posters, signages for signature campaign on green pledges, Greenathon stickers for green run and walk, certificates, Go Green stickers for vehicles. The centre coordinated eco-competitions (debate, seminar, paintings, quiz) at various school eco-clubs and publicized the event report online and print media in the form of newsletter.

## 4. E-Launching of EC portal for Category B projects



ENVIS Centre facilitated the Sikkim State level Environment Impact Assessment Authority (SEIAA) and State level Expert Appraisal Committee (SEAC) in elaunching of environment clearance portal through video conferencing at State NIC unit on July 2, 2015. ENVIS is also playing the role of nodal agency to provide IT support to State's SEIAA and SEAC for implementing the online EC process.

#### 5. Inception Workshop for Preparation of State of Environment (SoE) Report for Sikkim



ENVIS Centre at Forest, and Wildlife Environment Management Department, Government of Sikkim in collaboration with the Development Alternatives, New Delhi organized a one day inception workshop for preparation of State of Environment (SoE) Report for Sikkim on the 24th of July 2015 Forest

Conference Hall, Deorali, Gangtok. The workshop was inaugurated by the Hon'ble Minister for Forest, Environment & Wildlife, Mines, Minerals & Geology, Science & Technology and Climate Change Departments Shri Tshering Wangdi Lepcha. Participated by officer representatives from different government departments, institutions and NGOs throughout the State, the workshop was also participated by senior officers Shri M. P. Johnson, Statistical Adviser and Dr. M. Salahuddin, Director from the Ministry of Environment, Forests & Climate Change, Government of India.

D--- 3C

# 6. Green Teacher's Training for 250 schools of Sikkim



ENVIS Centre at Forests, Environment & Wildlife Management Department, Government of Sikkim organized a Three Training Teacher's Days Green programme for 250 schools on  $20^{th} - 22^{nd}$ of August 2015 at Forest Conference Hall, Gangtok as an ongoing effort towards strengthening the National Green (NGC) programme Corps implemented in Sikkim.

#### 7. PCRA Painting and Essay writing Competition



ENVIS Centre Sikkim coordinated with as many as 50 schools of the State to participate in the National level Painting and Essay competition for students from Class VI to IX during August –September 2015 on invitation from the Petroleum Conservation Research Association (PCRA) under the Ministry of Petroleum and Natural Gas, Government of India.

#### 8. Customized Hands-on Bhuvan Training for ENVIS Centres at Shillong



ENVIS Sikkim participated in the 2-day customized hands-on training programme on bhuvan portal held at North

East Space Application Centre (NESAC), Shillong, Meghalaya on 19<sup>th</sup> -20<sup>th</sup> November 2015.

# 9. ENVIS Sikkim activities during SECAS visit at New Jalpaiguri (NJP) Railway Station on 30-31 December, 2015



Picture: Sikkim State ENVIS team with Ms Megha Thapa (first from left) from CEE Gangtok

Sikkim State ENVIS Centre *On Status of Environment and its Related Issues* hosted by Forests, Environment & Wildlife Management Department, Government of Sikkim, Gangtok actively conducted various pre-event and platform based awareness build up activities on environment related issues during the visit to Science Express – Climate Action Special (SECAS) at New Jalpaiguri (NJP) railway station on 30-31

December 2015.

In order to spread awareness amongst the local people and educate the school children on issues of climate change, ENVIS Sikkim conducted the following pre-event activities;

SN	<b>Snapshot of Cover</b>	Pre-Event Activity
1.		Prepared and distributed pamphlet on climate change with the title 'Stop Climate Change, Play your Part' No. of copies printed: 500 nos Target: Local people, students
2.	Sind sealth Managhment of Styles	Prepared and distributed pamphlet 'Solid Waste Management at Source' No. of copies printed: 500 nos Target: Local people, students
3.	THE POPULATION OF THE POPULATI	Prepared and distributed DVD 'Understanding our Environment' No. of copies: 100 nos Target: Local people, students
4.	CLIMATE CHANGE DATE THE SECOND OF THE SECOND	Conducted awareness programme at Chujachen Sr. Secondary School on 'Low Carbon Lifestyle'

Sikkim State ENVIS team travelled down 120 kms from Gangtok to reach the nearest railway station New Jalpaiguri (NJP) to take the opportunity to highlight ENVIS activities during SECAS visit on 30-31 Dec, 2015.

#### Platform activities included;

- 1. Awareness on Low Carbon Lifestyle
- 2. Signature Campaign on environment pledge. Around 1200 signatures obtained.
- Exhibition and distribution of ENVIS information products: Quarterly newsletters, PANDA newsletter,
  Pamphlets on Climate Change (Stop Climate Change, Play Your Part), Pamphlet on Solid Waste
  Management practices, Booklet on Environmental Initiatives of Sikkim, DVDs (Understanding our
  Environment) containing five award winning documentary films.
- 4. In-person guiz and return gift on correct answer for Kids/ students
- 5. Interactions/ talking to people/ taking their views/ suggestions
- 6. Facilitating visitors specially Sikkim School Students and Teachers

From about 15000 visitors in two days, approximately 80% visited our exhibition stall as we were positioned at the entrance. Despite being out of printed materials on the second day, visitors were keen to take note of our website to learn more about Sikkim's environmental initiatives and its status.

On interacting with the visitors about 95% agreed that our environment is at great concern and we should act on it. They even signed on the environment pledge. Rest 5% believed that our mother nature can revive by itself and we human can hardly do anything but face the consequences.

#### PHOTOGRAPHS ON PLATFORM BASED ACTIVITIES













#### ACKNOWLEDGEMENT


ENVIS Sikkim thankfully acknowledges the immense support and encouragement of Principal Secretary cum PCCF Dr Thomas Chandy and Additional Director (Environment & Soil Conservation)-cum- ENVIS Coordinator Shri B. B. Gurung, Department of Forest Environment and Wildlife Management Department, Government of Sikkim.

We are grateful to the ENVIS Secretariat officials and ENVIS Centres from Delhi for encouragement and inspiration for the programme.

We are also very much grateful for the help and support by the SECAS team and CEE Gangtok Programme Officer Ms Meghna Thapa for conducting the activities at the platform.

Sikkim ENVIS team was accompanied by;

- 1. Rajen Pradhan, Sr. Programme Officer
- 2. Laxuman Darnal, Information Officer
- 3. Renu Gurung, IT Assistant
- 4. Tulsha Gurung, Data Entry Operator



**Snapshot of Signature Campaign sheet** 

## 10. Release of ENVIS Publications 2015-16



Release of 'PANDA' Newsletter by the Hon'ble Chief Minister of Sikkim Shri Pawan Chamling (center), Hon'ble Minister (Roads & Bridges) Shri G. M. Gurung and Hon'ble Minister (Forest) Shri T. W. Lepcha during the International conference on KNP on May 15, 2015 at Chintan Bhawan, Gangtok.



Release of booklet compilation 'Environmental Initiatives of Sikkim' by the Hon'ble Minister (Forest) Shri T. W. Lepcha along with Principal Secretary cum PCCF Dr. Thomas Chandy and CCF Shri C. S. Rao during the press conference on the eve of world Environment Day celebration on June 4, 2015.



Release of 'Paryavaran Mahotsav 2014' pictorial activity booklet by the Hon'ble Governor, Hon'ble Chief Minister and honorary dignitaries during the Ten Minutes to Earth plantation programme at VIP colony on 25<sup>th</sup> June 2015.

## **ENVIS SIKKIM PUBLICATIONS 2015-16**



52 paged special edition Newsletter Vol 7



8 paged quarterly newsletter Vol 8, Issue 1




8 paged quarterly newsletter Vol 8, Issue 2



8 paged quarterly newsletter Vol 8, Issue 3



68 paged pictorial activity booklet on Paryavaran Mahotsav 2014




14 paged bilingual (English and Nepali) booklet on Environmental Initiatives of the Sikkim State government from 1995 to 2015



2 paged pamphlet on Climate Change Action



8 paged booklet on Solid Waste Management at source



DVD publication on compilation of International Award Winning Environmental documentaries, Sikkim State Green Schools Programme and Low Carbon Lifestyles

# 11. Participation at the National Evaluation Workshop of ENVIS Centres at New Delhi on February 17-20, 2016

Sikkim State ENVIS Centre at Forests, Environment & Wildlife Management Department, Government of Sikkim was represented by Shri. B. B Gurung, Additional Director of Forests cum ENVIS Sikkim Coordinator, Shri. Rajen Pradhan, Sr. Programme Officer and Shri Laxuman Darnal, Information Officer at the National Evaluation Workshop of ENVIS Centres

held at New Delhi from 17<sup>th</sup> to 20<sup>th</sup> of February, 2016.



During the inaugural function, Sikkim State ENVIS Centre was awarded as the BEST STATE ENVIS CENTRE for 2014-15. The certificate was presented by the Hon'ble Minister of State (Independent Charge), Ministry of Environment, Forest & Climate Change, Government of India Shri Prakash Javadekar.



Shri Prakash Javedekar exploring the wide array of ENVIS publications and exhibits during the inaugural session



Shri B. B. Gurung, ENVIS Sikkim Coordinator talking to media on role of ENVIS in information dissemination and awareness



Sikkim ENVIS team demonstrating its online activities of 2015-16 before the expert evaluation committee



Sikkim ENVIS team displaying its value added products during the exhibition at Indira Paryavaran Bhawan, New Delhi



ENVIS CENTRE SIKKIM CELEBRATED BISWAKARMA PUJA ON  $17^{\mathrm{TH}}$  SEPTEMBER 2015